

Investment purposes

Ensuring protection of pension assets and obtaining real return in the long term at a risk level that allows preserving the value of pension assets with a high degree of probability

Parameters of the portfolios

The Base Currency: Kazakhstani Tenge

The Value of the Pension Assets Investment Portfolio – KZT 16.375.897.728 ths

The investment activity of the UIP on pension assets is being considered from April 1, 2021

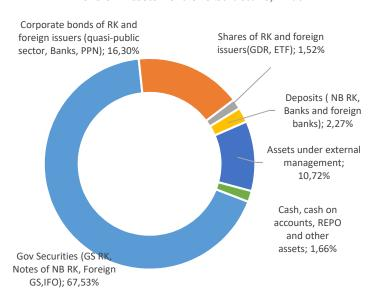
Halyk Finance has been carrying out investment activities of UIP on pension assets since December 15, 2022

Pension assets of the UAPF held in trust by:

	Pension Assets, bln tenge	Investment return, bln tenge	Pension Assets yields, %
	as of 01.08.23	from 01.01.2023	from 01.01.2023
BCC Invest	1,42	0,11933	7,85%
Halyk Global Markets	2,42	0,26003	9,93%
Jusan Invest	4,07	0,30162	7,21%
Сентрас Секьюритиз	0,89	0,05985	5,95%
Halyk Finance	0,63	0,7823	8,71%
National Bank of RK	16 366,66	0,01753	5,01%

Overview of UAPF Pension Assets Investment Portfolio

Pension Assets Portfolio Structure, in %

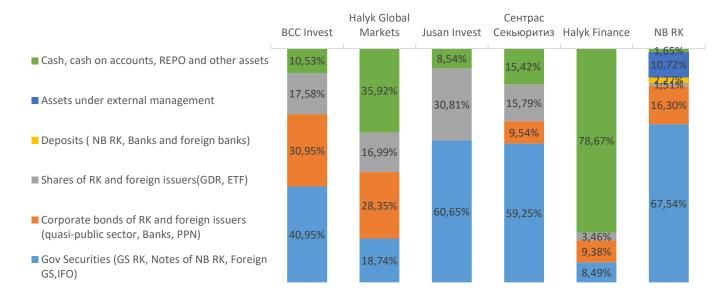


Investment Results

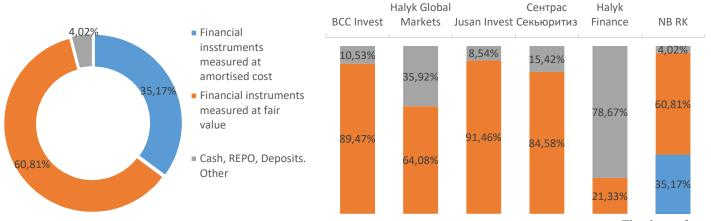
As a result of investment activities, as well as due to the volatility of foreign exchange rates and changes in the market value of financial instruments, the amount of accrued investment return for the period from 01.01.2023 to 31.07.2023 amounted to **KZT 783.06 bln** Including:

Description	Investment return, bln tenge from 01.01.2023			
Return in the form of interest on securities (including allocated deposits and reverse repurchase transactions) and from the securities market revaluation	818.00			
Return (income/loss) from foreign currency revaluation	-100.05			
Return (income/loss) from external management	62.53			
Other return (income/loss)	2.58			
Total:	783.06			

The Structure of the Pension Assets Portfolio by managing company, %

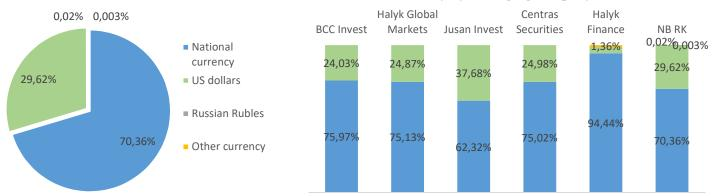


The Structure of the Pension Assets Portfolio by managing company in securities category, %



Securities accounted for at amortized cost account for 35.17% of the pension assets of the UAPF investment portfolio. The share of securities in the category of accounting assessed at fair value amounted to 60.81% of pension assets. Cash, REPO transactions, deposits, etc. make up the remaining part -4.02%.

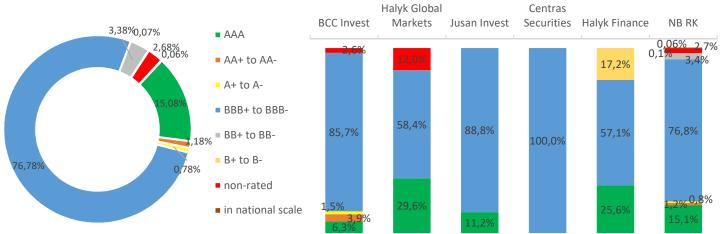
The Structure of the Pension Assets Portfolio in Currency by managing company, %



In accordance with the target distribution of the foreign currency portfolio of pension assets held by National Bank of the RK established by the UAPF Investment Declaration. The following foreign management companies were outsourced for index investment in global stocks. bonds of developing countries and investment-grade corporate bonds:

- Aviva Investors Global Services Limited under the developing countries bonds mandate;
- > HSBC Global Asset Management (UK) Limited. Blackrock Financial Management. BlackRock Investment Management (UK) Limited. Robeco Institutional Asset Management B.V, Invesco Asset Management Deutschland GmbH.and UBS Asset Management (UK) Ltd under the global shares mandate;
- > PGIM Limited and Principal Global Investors (Europe) Limited under the investment grade corporate bonds mandate.

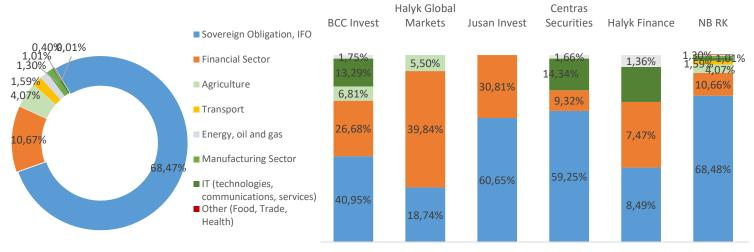
The Structure of the Pension Assets Portfolio by managing company in creditworthiness, %



Financial instruments with a minimum risk level. with a rating of securities / issuer on an international scale from "AAA" to "BBB-" make up 93.81% of the investment portfolio. Financial instruments with a rating on an international scale from "BB +" to "B-" and the national scale "kzBB +" account for 3.5%. Non-rated financial instruments account for 2.69%.

¹ Excluding Assets under external management, account balance, money on a way and ETF funds

The Structure of the Pension Assets Portfolio in economic sector by managing company, %



^{*} Excluding assets under external management. receivables. cash balances and derivative financial instruments.

The Structure of the Pension Assets Portfolio in Country by managing company, %

	I		Country/	ВСС	Halyk	Jusan	Centras	_ Halyk	NB RK
USA		10,96%	Managing	Invest	Global	Invest	Securities	Finance	
IFO	2,40%		Company	47.500/	Markets	27.620/	4.040/	4.200/	40.050/
Indonesia	1 ,07%		USA	17.58%	24.30%	37.63%	4.91%	4.20%	10.95%
Mexico	0,84%		IFO	6.55%	11.43%	0.00%	0.00%	2.83%	2.40%
Qatar	0,51%		Indonesia	0.00%	0.00%	0.00%	0.00%	0.00%	1.07%
Colombia	0,50%		Mexico	0.00%	0.00%	0.00%	0.00%	0.00%	0.84%
Saudi Arabia	0,46%		Qatar	0.00%	0.00%	0.00%	0.00%	0.00%	0.51%
Panama	0,33%		Colombia	0.00%	0.00%	0.00%	0.00%	0.00%	0.50%
Philippines	0,30%		Saudi Arabia	0.00%	0.00%	0.00%	0.00%	0.00%	0.46%
Sweden	,		Panama	0.00%	0.00%	0.00%	0.00%	0.00%	0.33%
	0,24%		Philippines	0.00%	0.00%	0.00%	0.00%	0.00%	0.30%
Romania	0,24%		Sweden	0.00%	0.00%	0.00%	0.00%	0.00%	0.24%
Japan	0,14%		Romania	0.00%	0.00%	0.00%	0.00%	0.00%	0.24%
Kuwait	0,13%		Japan	0.00%	0.00%	0.00%	0.00%	0.00%	0.14%
Peru	0,13%		Kuwait	0.00%	0.00%	0.00%	0.00%	0.00%	0.13%
Morocco	0,11%		Peru	0.00%	0.00%	0.00%	0.00%	0.00%	0.13%
Russia	0,08%		Morocco	0.00%	0.00%	0.00%	0.00%	0.00%	0.11%
State of Israel	0,08%		Russia	0.00%	0.00%	0.00%	0.00%	0.00%	0.08%
Poland	0.07%		State of Israel	0.00%	0.00%	0.00%	0.00%	0.00%	0.08%
UAE	0,06%		Poland	0.00%	0.00%	0.00%	0.00%	0.00%	0.07%
Brazil	0,06%		UAE	0.00%	0.00%	0.00%	0.00%	0.00%	0.059%
	,		Brazil	0.00%	0.00%	0.00%	0.00%	0.00%	0.058%
Hungary	0,03%		Hungary	0.00%	0.00%	0.00%	0.00%	0.00%	0.029%
Italy	0,02%		Italy	0.00%	0.00%	0.00%	0.00%	0.00%	0.024%
Netherlands	0,004%		Netherlands	0.00%	0.00%	0.00%	0.00%	0.00%	0.004%
Finland	0,0001%		Finland	0.00%	0.00%	0.00%	0.00%	1.36%	0.000%
			Total	24.13%	35.73%	37.63%	4.91%	8.39%	18.75%